Second Quarter 2016 Results Presentation

August, 2016

12/08/2016





Second Quarter 2016 Highlights



The Company reported a positive operating margin of 0.1% for second quarter 2016 and 5.0% for the first half 2016



Reduction of fleet assets for 2017 - 2018 by US\$ 1.1 billion through deferrals and redeliveries



LATAM reduced capacity in Brazil by 13.7%, the most of any Brazilian Airline, while increasing RASK measured in local currency by 6.2% year over year



Qatar Airways will acquire up to 10% of LATAM's total shares through a capital increase. It will provide US\$ 613 million that will help to strengthen our balance



Q2 2016 Financial Summary

(US\$ Millions)	2Q16	2Q15	Change	1H16	1H15	Change
Total Operating Revenues Passenger Cargo	2.111 1.707 260	2.413 1.977 334	-12,5% -13,7% -22,3%	4.438 3.665 536	5.204 4.321 685	-14,7% -15,2% -21,7%
Total Operating Costs	-2.109	-2.396	-12,0%	-4.218	-4.960	-15,0%
Operating Income Operating Margin	1 0,1%	17 0,7%	-92,4% -0,7pp	220 5,0%	244 4,7%	- 9,7 % 0,3pp
Net Income Foreign exchange gains/(losses)	- 92 76	-50 35	85,2% 113,6%	10 143	- 90 -169	-
EBITDAR EBITDAR Margin	371 17,6%	3 81 15,8%	-2,8% 1,8pp	963 21,7%	974 18,7%	-1,2% 3,0pp

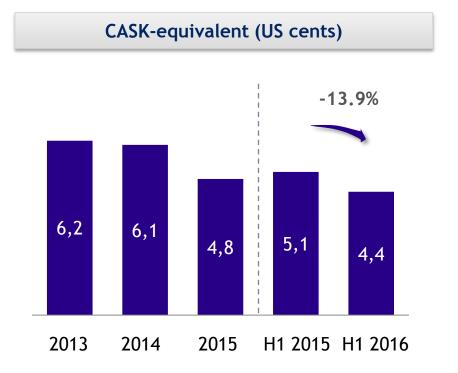


LATAM Operating Statistics Q2 2016

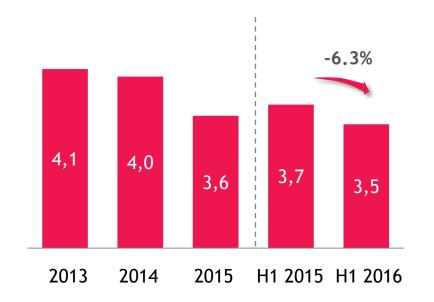
	System Capacity	Capacity	Traffic	Load Factor	RASK (US Cents)
International (Long Haul & Regional)	55%	+7.9%	+8.0%	84.6% (+0.1 p.p.)	5.4 (-17.0%)
Domestic Brazil	28%	-13.7%	-11.9%	81.2% (+1.7 p.p.)	5.4 (-9.7%) +6.2% in BRL
SSC Domestic	17%	+7.2%	+8.4%	78.8% (+0.9 p.p.)	6.5 (-21.4%)
Passenger		+0.8%	+1.8%	82.7% (+0.8 p.p.)	5.4 (-14.3%)
Cargo		-6.1%	-13.3%	48.8% (-4.0 p.p.)	15.9 (-17.2%)



Our strategy is delivering results




CASK-equivalent ex-fuel (US cents)






Improvements and features launched in 2016

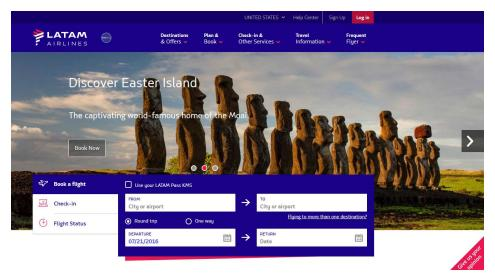








Unique travel experience under one brand





aircraft with new livery aircraft by year-end



airports with new signage completion in 2016















airports with new image implemented by Dec. '17



We continue to strengthen our network with new routes beginning in 2016

NETWORK

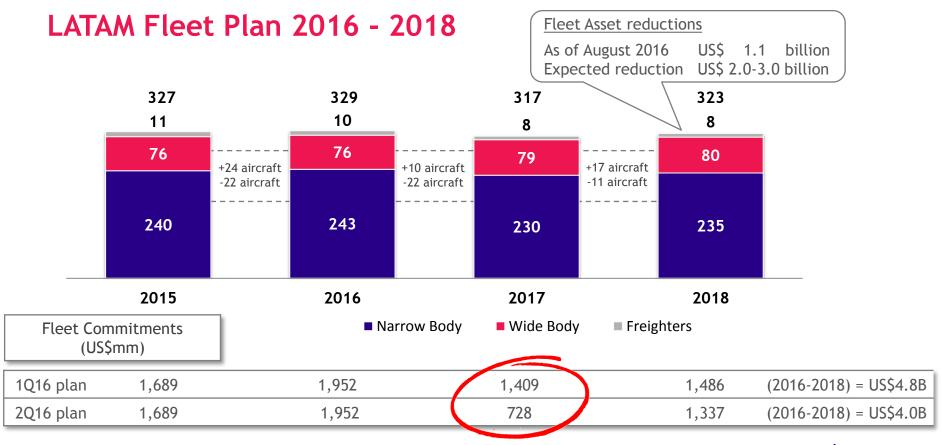


New routes for 2016

- Lima Washington D.C.
- Lima Montevideo
- Lima Antofagasta
- Lima Salta
- Lima Rosario
- Lima Barcelona
- Lima Mendoza (2017)
- Lima Cartagena (2017)
- Sao Paulo Johannesburg
- Santiago La Paz
- Santiago Los Angeles







Δ: (US\$ 829 million)



Qatar Airways joins LATAM with a 10% stake and \$613 million capital injection



"This investment recognizes LATAM's achievements and supports our projects for the future"

Enrique Cueto CEO of LATAM Airlines Group

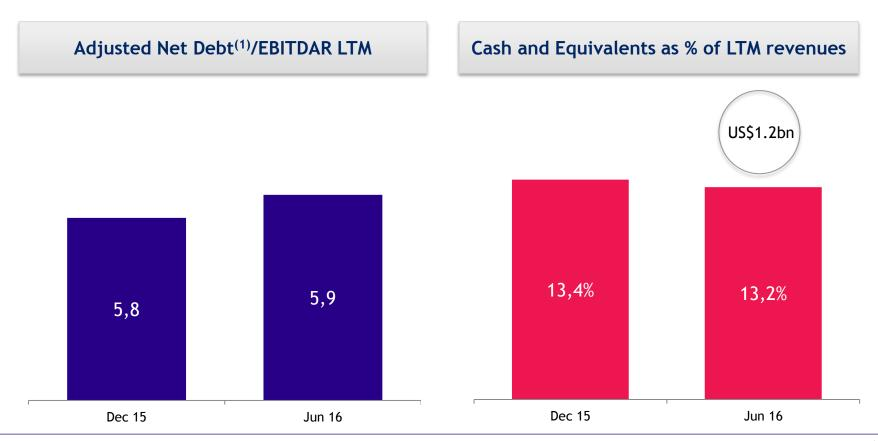


"LATAM represents an exciting opportunity to invest and support the development of our long-term relationship"

Akbar al Baker Group Chief Executive of Qatar Airways

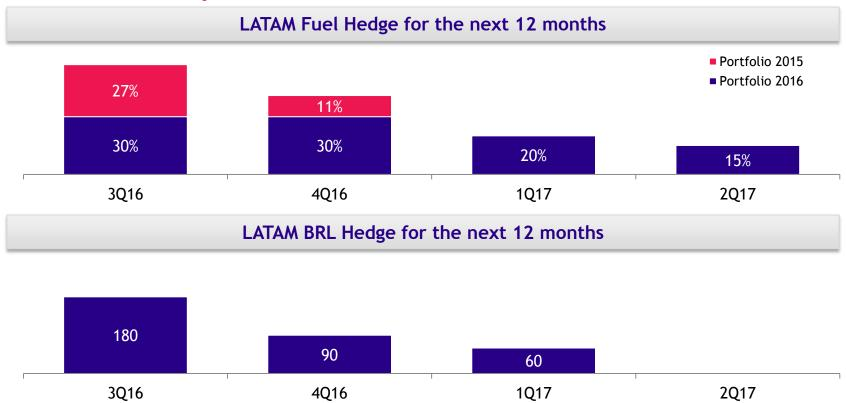


LATAM Credit Metrics





Fuel and FX exposure





Guidance 2016

Guidance		2016
ASK Growth (Passenger)	Total Network	(1%) - 1%
	International	3% - 5%
	Brazil Domestic	(12%) - (10%)
	SSC domestic	6% - 8%
ATK Growth		(4%) - (2%)
Operating Margin		4.5% - 6.5%

Thank you



www.latamairlinesgroup.net

InvestorRelations@lan.com

12/08/2016